

de Hidrocarburos

## June 2021

## Value of acquired and reprocessed data

Reconnaissance and surface exploration authorizations (ARES, by its initials in Spanish)

Estimated value of acquired and information, at 2018 market



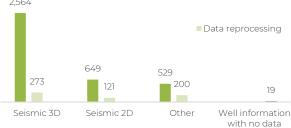
total since 2015

estimated value by type of project 

	MMUSD
Data adcquisition	3,741
Data reprocessing	593
Well information with no data adquisition	19

estimated value by technology MMUSD 2.564

VALUE OF ARES PROJECTS AND CNIH'S REVENUE



adquisition

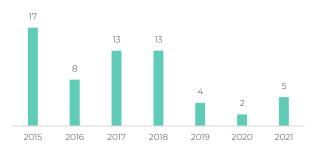
Data adcquisition

62 current projects

ARES projects by status			
numb	er of project		
completed	45		
under development	14		

3

ARES project authorizations by year



## CNIH'S REVENUE

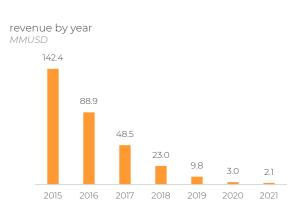
National Hydrocarbons Information Center (CNIH, by its initials in Spanish)

National Information Center's Revenues for the access and use of information

## 318 MMUSD

to be started

total since 2015



revenue by concept		
<u> </u>	total	2021
	MMUSD	MMUSD
Seismic data	192.1	1.1
Contractual areas data	91.6	0.0
Well data	32.2	0.4
Geophysical data	1.5	0.6
Physical samples	0.2	0.0



Notes:

Average market prices observed in 2018 were considered for the estimation. It's assumed that only one transaction is carried out for each ARES-B project. Complete and under development projects are assessed; projects withdrawn, expired, and to be started are excluded from the estimation.

The category Others includes the following technologies: aeromagnetic, geological analysis, electromagnetic, geochemical, gravimetry, magnetometric and bathymetry. CNIH's revenues in dollars for informative purposes only. An annual average of the exchange rate to settle liabilities denominated in U.S dollars, published by the Banco de México, was used for the conversion. For further information on CNH's revenues please visit: https://www.gob.mx/cnh/documentos/aprovechamientos.